

## MONTHLY MEMBERSHIP PROGRESS REPORT

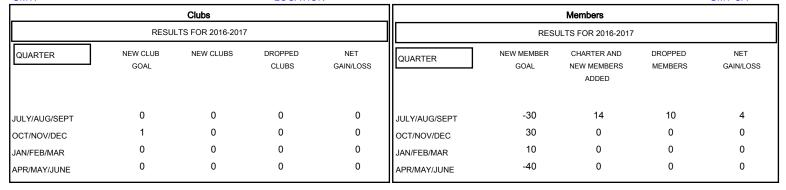
## District N 1

Results as of: 7/31/2016

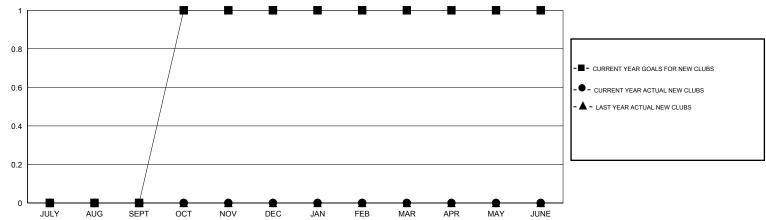
GMT: CHRIS LEWIS

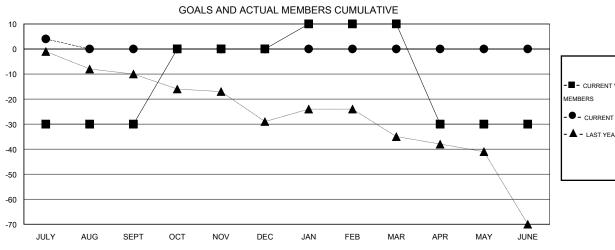
## **LOCATION PRINCE EDWARD ISLAND**

 $\mathsf{GMT}\;\mathsf{CA}\;2$ 









-■- CURRENT YEAR GOALS FOR NEW MEMBERS - ● - CURRENT YEAR ACTUAL MEMBERS - ▲ - LAST YEAR ACTUAL MEMBERS	
1.	
- ▲ - LAST YEAR ACTUAL MEMBERS	

DROPPED CLUBS: 0	
DROPPED MEMBERS	
DECEASED	1
CLUB CANCELLED	0
OTHER	9
TOTAL	10

4 CLUBS OF 77 ADDED 1 OR MORE	GENDER DISTRIBUTION		
NEW MEMBERS	MALE FEMALE	1,363 (78.06%) 383 (21.94%)	
CLICK HERE FOR HEALTH	FAMILY UNIT MEMBERS		269

HEAD OF HOUSEHOLD

NON-HEAD OF HOUSEHOLD

ASSESSMENT DATA

134

135